#### www.jfsells.com

#### **Informed Real Estate Market Update**

**30 Day Market Summary plus** 

**Active Listings & Sold in Last 90 Days for:** 

- Single Family Detached: All & < \$300k</li>
- Condominiums: All & < \$100k</li>
- 2ndary Suites & Foreclosures

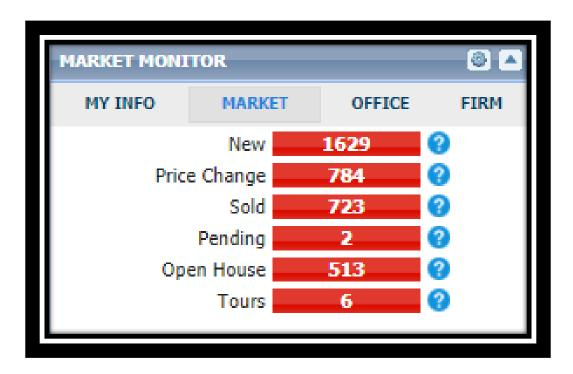
## Special Reports as of January 20 2018





### **Market Stats**

#### Market Monitor Listing & Activity Summary - Last 30 Days



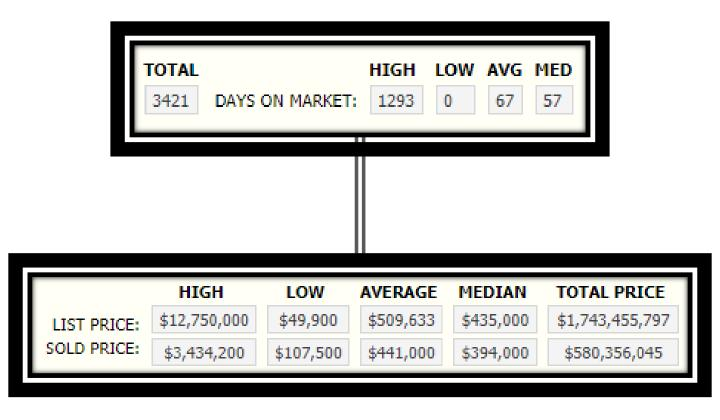
### Email: john@jfsells.com





## S.F. Detached

Edmonton Single Family Detached For Sale Now & Sold in the Last 90 Days as of Jan 10 2018:



#### Email: john@jfsells.com





# S.F. Detached <\$300k

\$300,000 For Sale Now & Sold in the Last 90 Days as of Jan 10 2018:



	HIGH	LOW	AVERAGE	MEDIAN	TOTAL PRICE
LIST PRICE: SOLD PRICE:	\$325,000	\$49,900	\$261,262	\$274,894	\$116,522,871
	\$300,000	\$107,500	\$255,328	\$267,000	\$54,640,379

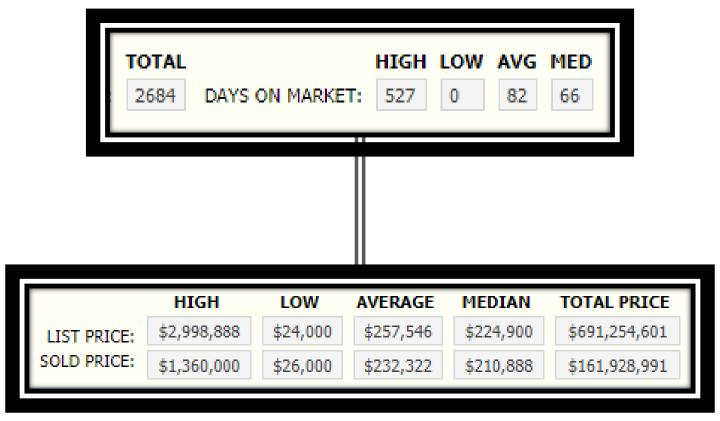
Email: john@jfsells.com





## Condo's

Edmonton Condo's For Sale Now & Sold in last 90 Days as of Jan 20 2018:



#### Email: john@jfsells.com





# Condo's <\$100k

Edmonton Condo's For Sale Now & Sold in last 90 Days Under \$100,000 as of Jan 20 2018:



	HIGH	LOW	AVERAGE	MEDIAN	TOTAL PRICE
LIST PRICE: SOLD PRICE:	\$109,800	\$24,000	\$82,998	\$83,700	\$9,627,839
	\$100,000	\$26,000	\$72,760	\$72,500	\$2,764,895

Email: john@jfsells.com





# Secondary Suites

Edmonton Homes with Secondary Suites For Sale Now & Sold in the Last 90 Days as of Jan 20 2018:



	HIGH	LOW	AVERAGE	MEDIAN	TOTAL PRICE
LIST PRICE: SOLD PRICE:	\$4,998,888	\$250,000	\$590,162	\$468,900	\$69,048,970
	\$1,150,000	\$253,000	\$527,226	\$461,250	\$21,089,050

Email: john@jfsells.com





### Foreclosures

Edmonton Foreclosures For Sale Now & Sold in the Last 90 Days as of Jan 20 2018:



	HIGH	LOW	AVERAGE	MEDIAN	TOTAL PRICE
LIST PRICE: SOLD PRICE:	\$1,225,000	\$24,000	\$243,886	\$210,000	\$60,483,838
	\$751,000	\$26,000	\$229,448	\$177,250	\$20,191,477

### Email: john@jfsells.com



